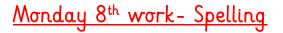
		Spelling- see further down the document for support and examples.	English- see further down the document for support and examples.	Reading	Maths- see further down the document for questions.	Foundation	PE- Here are some fun ways to get active whilst you are at home!	
Monday 8 th	Zoom 9:15	al making the I sound *Watch a video of Miss Hawkins explain the al sound* Supporting videos I Talbot Primary School Look at the pictures below (or on the video) and decide which al words they are. Put these al words into a sentence.	Pirate poems Read these 3 pirate poems. Pick your favourite one. Practise reading and performing the poem. You can always send a video of you performing it to your teacher! <u>English KS1 / KS2:</u> <u>How to perform</u> <u>poetry - BBC Teach</u> <u>How to memorise a</u> <u>poem - BBC Bitesize</u> After you have performed the poem, think about what you liked about the poem you chose and complete the questions below.	Read by yourself or with an adult for 15 minutes. Or See below for a reading comprehensio n sheet. Read the text and answer the questions.	Money- recognising coins and notes Today we are going to be learning the value of coins and notes. Look at the coins below and see if you can write the value of them. Watch this video help you recap recognising coins https://www.youtube.com/ watch?v=vs8F g3MGtM Remember the p comes after the number and the pound sign comes before. If you have finished these, see if you can order the amounts. Here are some games to play if you have finished, Coins Game for 4-10 year olds (topmarks.co.uk) <u>Money Games</u> (familylearning.org.uk) <u>Recognising coins - Year</u> 1 - P2 - Maths - Catch	RE *Watch a video of Mrs Suwan explain this lesson* <u>Supporting videos I</u> <u>Talbot Primary</u> <u>School</u> We have learnt that Muslims pray 5 times a day and about their routine before and during prayer, but we haven't learnt about what time of day they pray. At the bottom of the document, can you rearrange the statements into the correct order that they would happen in a day? <u>Muslim prayer - KSI</u> <u>Religious Education - BBC Bitesize</u>	Cosmic yoga- <u>Cosmic Kids</u> <u>Yoga -</u> <u>YouTube</u> Jungle exercise- <u>Jungle</u> <u>Exercise for</u> <u>Kids Indoor</u> <u>workout for</u> <u>Children No</u> <u>Equipment PE</u> <u>Lesson for</u> <u>Kids -</u> <u>YouTube</u> Joe Wicks- <u>Kids</u> <u>Beginners</u> <u>Workout </u> <u>The Body</u> <u>Coach -</u> <u>YouTube</u>	Zaam 2:20

sday ghtal making the L sound Geraldine the Ginaffe learns /al/ - YouTubePirate poem comprehension Read the poem, Meet the pirates.Read by yourself or with an adult for 15 minutes.Money- adding coins to make 1 amountTopic *Watch a video of Mrs Annold explain this lesson*Look at the spellings below. See if you can look at the word, then cover it, then have a go at spelling it and see if you got it correct!See if you can answer the comprehension questions about the poem. You can just workbook (Workout 1)Read the poem or See below for a reading comprehension n sheet. Read the text and answer the questions.Money- adding coins to make 1 amount*Watch a video of Mrs Annold explain this lesson*Please complete page 2 and 3 of KSI English workbook (Workout 1)Norey- and 3 of KSI English workbook (Workout 1)Today you are going to n sheet. Read the text and answer the questions.Today you are going to n sheet. Read the text and answer the questions.Today you are going to money.Please complete page 2 and 3 of KSI English workbook (Workout 1)into your books.Watch this video to support you with adding money.Today you are going to to as a any out proteo is support you with adding money.Talbot Primary schoolPlease complete page 2 and 3 of KSI English workbook (Workout 1)Into your books.Today you are going to the text and answer the questions.Today you are going to the text and answer the questions.Please complete page 2 and 3 of KSI English workbook (Workout 1)Inthis become the
sday (th)al making the L sound Geraldine the Giraffe learns /al/ - YouTubePirate poem comprehension Read the poem, Meet the pirates.Read by yourself or with an adult for 15 minutes.Money- adding coins to make 1 amountTopic *Watch a video of Mrs Arnold explain this lesson*Look at the spellings below. See if you can look at the word, then cover it, then have a go at spelling it and see if you got it correct!See if you can answer the orm/rehension questions about the poem. You can just workbook (Workout 1)Please complete page 2 and 3 of KS1 Maths workbook (Workout 1)Today you are going to learn how to add coins to make an amount of money.Today you are going to learn how to add coins to make an amount of money.Why did sailors Supporting videos I Talbot Primary SchoolPlease complete page 2 and 3 of KS1 English workbook (Workout 1)Into your books.Noney- adding coins to money.Money- adding coins to make 1 amount*Watch a video of Mrs Arnold explain this lesson*Please complete page 2 and 3 of KS1 English workbook (Workout 1)Into your books.Noney- adding coins to minutes.Money- adding coins to make 1 amount*Watch a video of Mrs Arnold explain this lesson*Please complete page 2 and 3 of KS1 English workbook (Workout 1)Into your books.Noney- adding reading comprehension n sheet. Read answer the questions.Money- adding coins to money.Today you are going to to make an amount of money.Mitps://www.youtube.c om/watch?v=mHB21- bEJvwInto your books.Into your books.Into your
thGeraldine the Giraffe learns /al/ - YouTubecomprehension Read the poem, Meet the pirates.yourself or with an adult for 15 minutes.make 1 amount*Watch a video of Mrs Arnold explain this lesson*Look at the spellings below. See if you can look at the word, then cover it, then have a go at spelling it and see if you got it correct!See if you can questions about the prem. You can just workbook (Workout 1)See if you can answer the comprehension questions about the prem. You can just workbook (Workout 1)Or See below for a reading comprehension n sheet. Read the text and answer the questions.Today you are going to learn how to add coins to make an amount of money."Watch a video of Mrs Arnold explain this lesson*Please complete page 2 and 3 of KSI English workbook (Workout 1)into your books.No ou can just into your books.No enderse and 3 of KSI English workbook (Workout 1)Today you are going to n sheet. Read the text and answer the questions.Watch this video to support you with adding money."Why did sailors become pirates?"Please complete page 2 and 3 of KSI English workbook (Workout 1)into your books.No a reading comprehension n sheet. Read the text and answer the questions.Watch this video to support you with adding money."Match a video addites" the text and answer the questions.Please complete page 2 and 3 of KSI English workbook (Workout 1)Into your books.Into your books.Into your books.Into your books.Please complete page 2 and 3 of KSI English w
thGeraldine the Giraffe learns /al/ - YouTubecomprehension Read the poem, Meet the pirates.yourself or with an adult for 15 minutes.make 1 amount*Watch a video of Mrs Arnold explain this lesson*Look at the spellings below. See if you can look at the word, then cover it, then have a go at spelling it and see if you got it correct!See if you can questions about the prem. You can just workbook (Workout 1)See if you can answer the comprehension questions about the prem. You can just workbook (Workout 1)Or See below for a reading comprehension n sheet. Read the text and answer the questions.Today you are going to learn how to add coins to make an amount of money."Watch a video of Mrs Arnold explain this lesson*Please complete page 2 and 3 of KSI English workbook (Workout 1)into your books.No ou can just into your books.No enderse and 3 of KSI English workbook (Workout 1)Today you are going to n sheet. Read the text and answer the questions.Watch this video to support you with adding money."Why did sailors become pirates?"Please complete page 2 and 3 of KSI English workbook (Workout 1)into your books.No a reading comprehension n sheet. Read the text and answer the questions.Watch this video to support you with adding money."Match a video addites" the text and answer the questions.Please complete page 2 and 3 of KSI English workbook (Workout 1)Into your books.Into your books.Into your books.Into your books.Please complete page 2 and 3 of KSI English w
Learns [al] - YouTubeRead the poem, Meet the pirates.with an adult for 15 minutes.Please complete page 2 and 3 of KSI English workbook (Workout 1)Mrs Arnold explain this lesson*Look at the spellings below. See if you can look at the word, then cover it, then have a go at spelling it and see if you got it correct!See if you can answer the comprehension questions about the poem. You can just workbook (Workout 1)Or See below for a reading comprehension n sheet. Read the text and answer the questions.Please complete page 2 and 3 of KSI English workbook (Workout 1)Mrs Arnold explain this lesson*Please complete page 2 and 3 of KSI English workbook (Workout 1)Nou can just into your books.See below for a reading comprehension n sheet. Read the text and answer the questions.Today you are going to to make an amount of money."Why did sailors become pirates?"Please complete page 2 and 3 of KSI English workbook (Workout 1)into your books.answer the questions.Watch this video to support you with adding money. https://www.youtube.c bEJvwThink about all that you could
Look at the spellings below. See if you can look at the word, then cover it, then have a go at spelling it and see if you got it correct! Please complete page 2 and 3 of KSI Maths you got it correct! Please complete page 2 and 3 of KSI English workbook (Workout 1) Please complete page 2 and 3 of KSI English workbook (Workout 1) Please complete page 2 and 3 of KSI English workbook (Workout 1) Please complete page 2 and 3 of KSI English workbook (Workout 1) Please complete page 2 and 3 of KSI Maths poem. You can just write the answers into your books. For 15 minutes. See below for a reading comprehension questions. For 15 minutes. See below for a reading comprehension questions. For 15 minutes. Or See below for a reading comprehension questions. For a reading comprehension questions. For a reading comprehension answer the questions. For a reading comprehension into your books. For a reading comprehension answer the questions. For a reading comprehension and a poster about why sailors became pirates. For a could
Look at the spellings below. See if you can look at the word, then cover it, then have a go at spelling it and see if you got it correct! Please complete page 2 and 3 of KSI maths you got it correct! Please complete page 2 and 3 of KSI English workbook (Workout 1) Please complete page 2 and 3 of KSI English workbook (Workout 1) Today you are going to poem. You can just into your books. Please complete page 2 and 3 of KSI English workbook (Workout 1) Today you are going to learn how to add coins into your books. Today you are going to learn how to add coins to make an amount of guestions. Watch this video to support you with adding money. <u>https://www.youtube.c</u> <u>om/watch?v=mHB21- bEJvw</u>
 below. See if you can look at the word, then cover it, then have a go at spelling it and see if you got it correct! Please complete page 2 and 3 of KSI English workbook (Workout 1) Please complete page 2 and 3 of KSI English workbook (Workout 1) See if you can answer the poem. You can just into your books. See if you can answer the joem. You can just write the answers into your books. See below for a reading comprehension a sheet. Read the text and answer the guestions. Watch this video to support you with adding money. Watch this video to support you with adding money. Match this video to support you you you you you you you you you you
Iook at the word, then cover it, then have a go at spelling it and see if you got it correct!answer the comprehension questions about the poem. You can just write the answers into your books.See below for a reading comprehension n sheet. Read the text and answer the questions.Today you are going to learn how to add coins to make an amount of money."Why did sailors become pirates?"Please complete page 2 and 3 of KSI English workbook (Workout 1)into your books.See below for a reading comprehension n sheet. Read the text and answer the questions.Today you are going to learn how to add coins to make an amount of money."Why did sailors become pirates?"Please complete page 2 and 3 of KSI English workbook (Workout 1)into your books.Match this video to support you with adding money.Talbot Primary SchoolSchool Think about all that you have learnt about pirates and make a poster about why sailors became pirates. You could
cover it, then have a go at spelling it and see if you got it correct!comprehension questions about the poem. You can just write the answers into your books.a reading comprehension n sheet. Read the text and answer the questions.Today you are going to learn how to add coins to make an amount of money."Why did sailors become pirates?"Please complete page 2 and 3 of KS1 English workbook (Workout 1)into your books.answer the questions.Watch this video to support you with adding money.Today you are going to learn how to add coins to make an amount of money."Why did sailors become pirates?"https://www.youtube.c bEJvwmoney.Talbot Primary SchoolThink about all that work sout all that work sailors became pirates. You could
at spelling it and see if you got it correct! Please complete page 2 and 3 of KS1 English workbook (Workout 1)
you got it correct! Please complete page 2 and 3 of KSI English workbook (Workout 1) Please complete page 2 and 3 of KSI English workbook (Workout 1) Please complete page 2 and 3 of KSI English workbook (Workout 1) Please complete page 2 and 3 of KSI English workbook (Workout 1) Please complete page 2 and 3 of KSI English workbook (Workout 1) Please complete page 2 and 3 of KSI English workbook (Workout 1) Please complete page 2 and 3 of KSI English workbook (Workout 1) Please complete page 2 and 3 of KSI English workbook (Workout 1) Please complete page 2 and 3 of KSI English workbook (Workout 1) Please complete page 2 and 3 of KSI English workbook (Workout 1) Please complete page 2 and 3 of KSI English workbook (Workout 1) Please complete page 2 and 3 of KSI English workbook (Workout 1) Please complete page 2 and 3 of KSI English workbook (Workout 1) Please complete page 2 and 3 of KSI English workbook (Workout 1) Please complete page 2 and 3 of KSI English workbook (Workout 1) Please complete page 2 and 3 of KSI English workbook (Workout 1) Please complete page 2 and 3 of KSI English workbook (Workout 1) Please complete page 2 and 3 of KSI English workbook (Workout 1) Please complete page 2 and 3 of KSI English workbook (Workout 1) Please complete page 2 and 3 of KSI English workbook (Workout 1) Please complete page 2 and 3 of KSI English workbook (Workout 1) Please complete page 2 and 3 of KSI English workbook (Workout 1) Please complete page 2 and 3 of KSI English workbook (Workout 1) Please complete page 2 and 3 of KSI English workbook (Workout 1) Please complete page 2 and 3 of KSI English workbook (Workout 1) Please complete page 2 and 3 of KSI English workbook (Workout 1) Please complete page 2 and 3 of KSI English workbook (Workout 1) Please complete page 2 and 3 of KSI English workbook (Workout 1) Please complete page 2 and 3 of KSI English and 3 of KSI English and 3 of KSI English and 3 of KSI English and 3 of
Please complete page 2 and 3 of KSI English workbook (Workout 1) write the answers into your books. the text and answer the questions. money. Ialbot Primary School Watch this video to workbook (Workout 1) into your books. answer the questions. Watch this video to support you with adding money. Think about all that you have learnt about pirates and <u>https://www.youtube.c</u> <u>om/watch?v=mHB21-</u> <u>bEJvw</u>
and 3 of KSI English workbook (Workout 1) about pirates and <u>bEJvw</u> and 3 of KSI English workbook (Workout 1) and 3 of KSI English workbook (Workout 1)
workbook (Workout 1) workbook (Workout 1) workbook (Workout 1) workbook (Workout 1) workbook (Workout 1) about pirates and https://www.youtube.c om/watch?v=mHB21- bEJvw pirates. You could
money. about pirates and https://www.youtube.c make a poster about om/watch?v=mHB21- why sailors became bEJvw pirates. You could
<u>https://www.youtube.c</u> make a poster about <u>om/watch?v=mHB21-</u> why sailors became <u>bEJvw</u> pirates. You could
<u>om/watch?v=mHB21-</u> <u>bEJvw</u> why sailors became pirates. You could
<u>bEJvw</u> pirates. You could
choose up to 3 or 4
Complete the questions different reasons, for
below by adding coins example they wanted to make one amount. I to become rich and
write a sentence and
draw a picture for each. Below are
some poster templates
but you could design you own too. There
are also some
challenge questions
to answer to check
that you have
remembered your
learning.

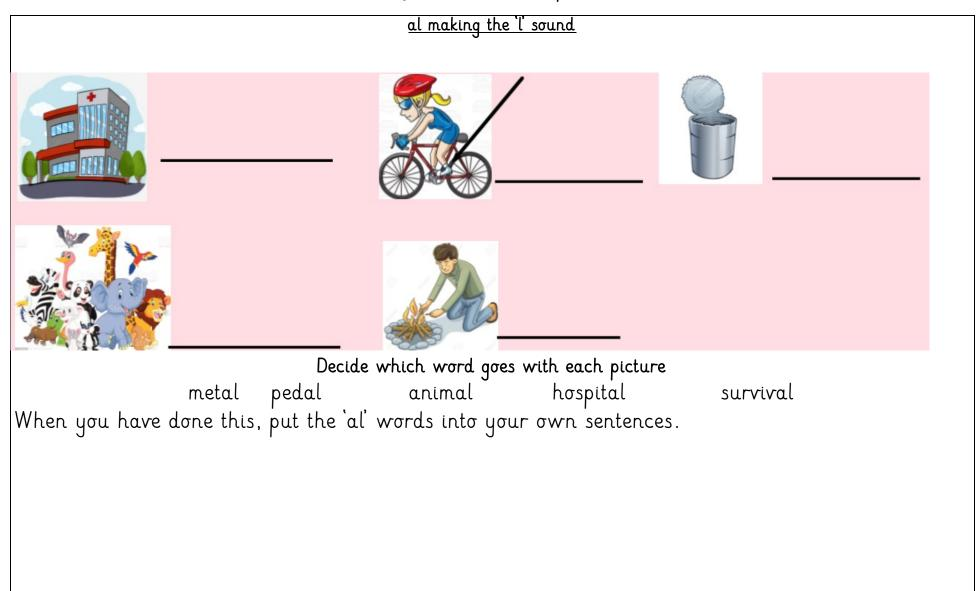
Wednes	<mark>Suffix —ies</mark>	Plan adjectives for	Read by	Money- making an	Wellbeing Wednesday	
day 10th	*Watch a video of Miss	pirate poem	yourself or	<mark>amount in more than 1</mark>	This afternoon is an	
	Hawkins explain the ies	<u>What are adjectives?</u>	with an adult	way	opportunity for your	
	suffi×*	<u>- BBC Bitesize</u>	for 15	Please complete page 4	child to spend some	
	Supporting videos	This week you are	minutes.	and 5 of KS1 Maths	time away from the	
	<u>Talbot Primary School</u>	going to write your	Or	workbook (Workout 2)	screen and offers	
		very own pirate	See below for		them a chance to do	
	Look at the words	poem. To do this,	a reading	*Watch the video by Mrs	some more creative	
	below. They are all	you need to think of	comprehensio	Suwan making amounts	learning.	
	singular and they all	some amazing	n sheet. Read	using different		
	end in the consonant y.	adjectives to describe	the text and	combinations*	See below for a list	
	See if you can change	the pirates.	answer the	Supporting videos	of activities to	
	them to the plurals		questions.	<u>Talbot Primary School</u>	complete.	
	using the ies suffix.	Complete the plan				
		below to think about		Today you are going to		
	Small Town Superheroes	the adjectives you		be using coins to make		
	(bbc.co.uk)	might use in your		amounts of money.		
		pirate poem.		Look at the questions		
	Please complete page 4			below, see if you can		
	and 5 of KS1 English			make the amounts in 3		
	workbook (Workout 2)			different ways. There		
				are some challenge		
				questions for you too!		
				How to work out a		
				value with coins - BBC		
				<u>Bitesize</u>		
				Here are some games to		
				play if you have		
				finished.		
				https://www.doorwayo		
				<u>nline.org.uk/activities/c</u>		
				<u>ashing-in/cashing-</u>		
				<u>in.html</u>		
				Tau Shan Manay Care		
				Toy Shop Money Game		
				(GBP) - 4 to 11 year olds		
				<u>- Topmarks</u>		

Friday Common exception Publish and perform Read by Money-different style Jigsaw	12 th words your own pirate yourself or questions *Watch a video of poem with an adult Please complete page 8 Mrs Arnold doing the Read the poem below 'If Today you are going for 15 and 9 of KS1 Maths Jigsaw chime*
--	---

Some are common	illustrate it with	n sheet. Read	different style questions	that you set	
exception words and	pictures. You might	the text and	(see below). Look	yourself. How close	
some are using the	want to draw a	answer the	carefully at what the	are you to achieving	
wrong sounds.	border around your	questions.	question is asking you.	that goal? Have a	
J	poem and decorate	r	Remember to show your	good think and	
Write the correct	the border as if it		working out.	decide was there	
spellings into your	was published in a		J	anything else I could	
books.	book!		Money BBC bitesize	have done to reach	
	lf you want too, you		song/dance:	that success? Now	
Please complete page 8	could practice		<u>https://www.youtube.c</u>	complete the	
and 9 of KSI English	performing your very		<u>om/watch?v=dTsE52CJq</u>	butterfly pictures or	
workbook (Workout 4)	own pirate poem and		<u>XI</u> ,	draw your own. On	
	recording it for your			the wings, write	
	teacher.			short sentences about	
				each step that you	
				took. In the middle	
				of the body you can	
				write some feelings	
				words to describe	
				how you felt during	
				or after achieving	
				your goal. Finally	
				decorate your	
				butterfly however	
				you like. The	
				butterflies can then	
				be part of our virtual	
				garden of dreams	
				and goals.	



Watch a video of Miss Hawkins explain the al sound



Monday 8th work- English

<u>Pirates wear patches</u>	<u>A pirate life</u>	<u>lf you were a pirate.</u>
Pirates wear patches,	Pirates are dirty,	lf you were a pirate,
Pirates have hooks.	Pirates are scary,	A greed, selfish pirate,
They all play with matches	Pirates are mean,	Would you own an enormous
And give dirty looks.	Their teeth are green.	ship?
Pirates wear white shirts,	The ship is big,	lf one day you awoke to find
With big puffy sleeves.	The ship is scary,	that you'd become a pirate,
Pirates are scoundrels	The ship is mean,	A filthy, smelly and dirty
And rascals and thieves.	The pirates are hairy.	pirate,
		Would you never have another
Pirates wear long scraggly,	The parrot can walk,	bath ad have a gruff pirate
Beards on their chins.	The parrot can fly,	laugh?
Pirates wear smirks,	The parrot can talk,	0
With immense evil grins.	It likes to squawk	lf you were a pirate,
5		A powerful, cunning, cheeky
Pirates have parrots,	The treasure is gold,	and aggressive pirate,
And eat alligator.	The treasure shines,	Would you hunt for treasure
Pirates shoot first,	The treasure is cold,	To live your life of pleasure?
And then ask questions later.	The treasure is mine!	
Which poem do you like best? Why?	1	
I liked becaus	e	

Monday 8th work - Reading

How the Kangaroos Got Their Tails

A long, long time ago, two kangaroos lived in the country 11 now known as Australia. The large, brown kangaroo was 20 from the plains and the smaller, grey kangaroo was from 30 the hills. One day, the grey kangaroo really wanted to eat 41 some wild bush honey, so he followed a swarm of bees to 53 their hive in the hole of a rock. The grey kangaroo reached 65 inside and pulled out a handful of gooey honey. It was 76 delicious and now the big, brown kangaroo also wanted 85 some for himself. The grey kangaroo told him to reach 95 his arm right into the back of the hole to get the tastiest 108 honey. The brown kangaroo did 113

- this but all he pulled out was a 121
- handful of spiders. He had 126
- been tricked! 128

Quick Questions



1. How do you think the grey kangaroo was feeling when he followed the bees?



- 2. Which was the largest kangaroo?
- - 3. Find and copy the word that means the same as the adjective 'sticky'.



4. Number these facts from 1 to 3 to show the order they appear in the text.

The brown kangaroo pulled out a handful of spiders.



The grey kangaroo followed the bees.

The grey kangaroo ate some wild bush honey.

Monday 8th work-Maths

Can you	write dow	rn the value	e of the	coins and	notes? (One has	already	been done	for you.
							I		

Coin	Value	Coin	Value	Coin	Value	Coin	Value
	2р			CALL CALL		A C E	

Coin	Value	Coin	Value	Coin	Value	Coin	Value
P					C R		

Note	Value	Note	Value	Note	Value	Note	Value
£10 Control of Support		£5 Fire Fire Presenteds		£20 Shink & Singline Trent Decences		£50 Ball de la constantion de la constantisti constantion de la constantion de la constantion de la co	

Can you put the coins in order? Arrange the coins from the smallest value to the largest value.



Challenge: Can you put the notes in order? Arrange the notes from the largest value to the smallest value.









Monday 8th work-RE

<u>RE support</u>

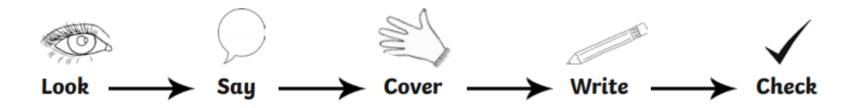
These are the different times of the day that Muslims are called the prayer.

Try to put these in order that they would happen during the day.

You can number them 1 to 5.

Between the sun reaching its height and mid-afternoon (Dhuhr)
After the sun has finished setting (Maghrib)
In the dark of the night. (Isha)
Between mid-afternoon and sunset (Asr)
After first light and before sunrise (Fajr)

Tuesday 9th work- Spelling



Word	1st try	2nd try	3rd try
medal			
pedal			
metal			
hospital			
animal			
local			
total			

<u>Tuesday 9th work- English</u>

Where is the pirate ship? Tick one. Meet the pirates In the harbour. The middle of the sea. Aboard the rocky pirate ship, In the middle of the sea. Is a crafty crew of pirates, On the rocks. At the edge of the sea. Who are as useless as can be. There's Pirate Jim. How many pirates are there? Who cannot swim. There's Pirate Kate. Who can't navigate. How could Pirate Meg have broken her leg? There's Pirate Nick. Who gets seasick. Pirate Dale, Who cannot sail. Which pirate do you like the most? Why? There's Pirate Frank. Who fell off the plank. Pirate Meq, With the broken peq leq. There's Pirate Pete. Match the pirate to what they can't do. With smelly feet. And Captain Lee, fell off the Pirate Dale Who can hardly see! plank. So if you see these pirates, Pirate Frank gets seasick. Shouting, "Arr! Ahoy! Avast!" You needn't start to worry, Their sailing days won't last! Captain Lee cannot sail.

Tuesday 9th work-Reading

What Plants Need to Grow

- 6 To grow properly, a plant needs:
- 7 air;
- 8 · light;
- 9 water;
- 10 nutrients;



- 11 warmth.
- 16 Why does it need them?
- 27 If a seed is not warm enough, it will not germinate.
- 35 Germination is when the seed starts to sprout.
- 45 If a plant does not have enough light, it will
- 56 grow to be tall and flimsy as it tries to search
- 63 for light. The plant will probably die.
- 74 If a plant is not watered enough, its stem will be
- 85 fragile and it will have very dry leaves. Again, it will
- 88 probably not survive.
- 99 So, where is the best place to grow a healthy plant?





 What do you think would happen if you planted a seed and put it into a cold, dark cupboard?



2. What is germination?



3. Find and copy the word that means the same as the adjective 'delicate'.



4. Where would be the best place to grow a healthy plant?

Tuesday 9th work- Maths

2. How much money does Jess have? 3. How much money does Ria have?

b.

e.





4. Who has the most on each row? Write the amount below and circle the one with the most money.

c.

f.

Write the amount of money in each jar.


















Mo has the following coins.

He thinks he has 51p.


Explain his mistake.



Extra challenges** can you add these amounts?








<u>Tuesday 9th work-Topic</u>

KHOW	leuge OI	ganiser - Year 2 Key Events Timeline	Thistory. Tha	105	Key Quest	ion — Why d	did sailors become pirates?	(COR
1	442	1605	1666	Where in the	e world is it?		Key People	LUCI
Christopher Columbus sails to the Americas Guy Fawkes Gunpowder London		5-50-2	For the second second	Anne Bonn y 1697—1782	Anne Bonny was an insh pirace operating in t	time. She became		
Piracy Timeline 14th The first documented record of piracy, takes place in the modern day entury BC Mediterranean Sea.			A A A	Bartholomev Roberts (Black Bart) 1682—1722	the Americas and West Africa between 1719	and 1722. He was		
8th—12th Century AD 1400	Viking raiders loot much of Europe, stealing much of what they found including gold, food and objects to trade. Harry gage is raiding French ships, stealing gold, wine and exotic fruits to bring back to Poole.				کی John Rackha (Calico Jack) 1682 – 1720	the Bahamas and in Cuba during the early 18t nickname was derived from the calico (rough	rating in th century. His	
1577—80 1580s 1650	around. Drake continues Armada and infli	curmavigates the globe, performi to act as a privateer for Queen Eli cting great losses. xcy begins, taking place in the Cari	zabeth, raiding the Spanish		llantic Ocean	Edward Teac (Blackbeard) 1680—1718	English pirate who operated around the West	Indies and the onies. He became thick black beard Hit fuses, which
1698	the Netherlands tried to establish colonies in that part of the world. This time is highly successful for pirates ; most famous pirates were operating in this period. Piracy Act is enforced so that there is more punishment of crimes and piracy becomes increasingly dangerous. This is highlighted by the death of Blackbeard,		JAMAICA DOWIN REPUB Caribbean Sea		Harry <u>Paye</u> 1360? - 141:	9 Harry Paye was a privateer and smuggler from late 14th and early 15th century, who became the Cinque Ports fleet. He intercepted hundre gold wine, exotic fruits and brought it back to	e a command er in ids of French ship	
1710s 1720	hunted down and killed in battle in 1718. The first known use of the Jolly Roger flag above pirate ships.			a TORAGO	Mary Read 1685—1721	Mary Re ad ,also known as Mark Re ad, was a 1720 she met Jack Rackh am and join ed his cri man. Her time as a pirate was successful but a and Rackh am were arrested in November 172	ew, dressing as a short, as she, Bor	
1720	720 Calico Jack, Anne Bonny and Mary Read are captured and put on trial for piracy. Calico Jack is sentenced to death, whilst Anne and Mary avoid this punishment as they are both pregnant. Key Vocabulary				Sir Francis Drake 1540—1596	Sir Francis Drake was an English sea captain, trader, pirate, naval officer and explorer durin Elizabeth I. Drake carried out the second circu world in a single expedition.	ng the reign of Q	
Buccaneer	Similar to a	privateer, but usually acting unde	r a company's orders.		S. 2 1 1 1 1 1 1 1 1 1 1 1 1 1 1 1 1 1 1		Key Concepts	
Brigantine		mmonly used vessel (ship) sailed nanoeuvrability.	in bypirates, chosen for its	Harry Page	Francis Drake	Empire	A large group of states or countries under a single	eruler.
Corsair	Another na	ne for a buccaneer.			The Golden Hind	Trad e	The action of buying and selling goods and service (something) for something else, typically as a com	
Cutlass	A curved sh	apesword, often used by pirates i	in battle.	The state	L	Tyranny	A cru el and h arsh go vernment or rule.	
Circumnavig	ate To sail or tra	wel all the way around something	(e.g. the world)					
olly Roger	thought to	t symbolises piracy, first used in th ake its name from the French wo lood or violence.						
Privateer		ng under the orders of a nation o y them and can get away with pira		and the second	Real Providence	Ý	Versions of The Jolly Roger	~~~~~~~~~~~~~~~~~~~~~~~~~~~~~~~~~~~~~~



Examples of Topic poster layout.

Challenge questions

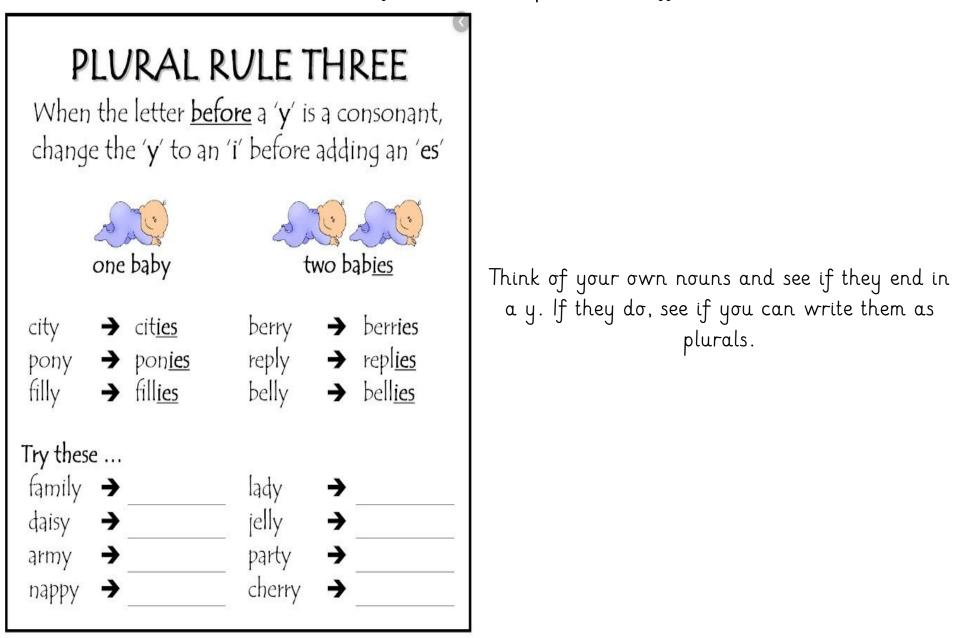
1) What is the name for this flag used by pirates?

- 2) Why might a pirate display this flag on their ship?
- 3) Name one of the famous female pirates.
- 4) Why did Blackbeard get his nickname?
- 5) Do you think it was right for pirates to steal? Explain your answer.

6) What was Sir Francis Drake's ship called?

Wednesday 10th work- Spelling

Watch a video of Miss Hawkins explain the ies suffix



Wednesday 10th work- English

Adjectives plan for pirate poem

Think of all the adjectives you can for all of these things below. This will help you write your pirate poem!

<u>The treasure</u> Example: golden, shiny	<u>The sea</u> Example: blue, deep
<u>The pirates</u> Example: evil, fearsome 	<u>The parrot</u> Example: squawking, colourful


<u>The pirates</u> Example: evil, fearsome	<u>The parrot</u> Example: squawking, colourful

Wednesday 10th work- Reading

The Great White Shark

Great white sharks are the top of the ocean's food chain.
They are the biggest fish on our planet which eat other
fish and animals. They are known to live between thirty
and one hundred years old and can be found in all of the
world's oceans, but they are mostly found in cool water
close to the coast.

69 Even though they are mostly grey, they get their name
78 from their white underbelly. The great white shark has
89 been known to grow up to six metres long and have
99 up to three hundred sharp teeth, in seven rows. Their
109 amazing sense of smell allows them to hunt for prey,
119 such as seals, rays and small whales from miles away.



Quick Questions



- Why do you think that the great white shark is at the top of the ocean's food chain?
- 2. Where are most great white sharks found?



3. Find and copy the adjective that the author uses to describe the shark's sense of smell.



4. Number these facts from 1 to 3 to show the order they appear in the text.

They live between thirty and one hundred years.

They can grow up to six metres long.

They have up to three hundred teeth.

Wednesday 10th work- Maths

1. Which coins show 60p?





2. Make or draw 10p in three different ways:







3. Using <u>only silver</u> coins, make 30p in three different ways:

D.





4. Make or draw 87p in three different ways:



Make or draw 55p in three different ways

6. Make or draw £1 in three different ways:

JJ J	

Challenge: Can you add these amounts?



Wednesday 10th work- Wellbeing Wednesday

Well-being Wednesday

Please choose one of the creative activities below for your child to complete this afternoon. There is no expectation that this work is to be sent in. It is an opportunity for your child to be away from the computer and to complete some creative learning.

- Make your own treasure chest. Why not use an old egg carton?
- Make your own pirate telescope. You could use an empty toilet roll to create this.
- Dress up as a pirate! You could use a scarf as a bandana and make your own eye patch.
- Make a pirate ship and put it in some water to see if it would float on the choppy seas.
- Make pirate finger puppets. You could create your own story and act it out with your puppets.
- Make your own pirate sword. You could cover it in tin foil to make it looks like it is made out of real silver.
- Draw a decorate an anchor for your pirate ship.
- Use a plastic cup to make a hook!

Pirate Hooks











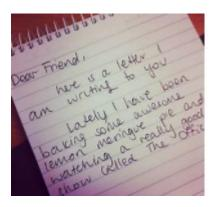


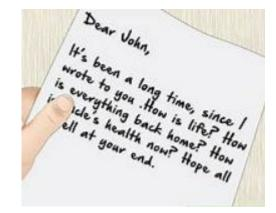
Home Learning: Screen-Free Wellbeing Wednesday

Nowadays we send lots of text messages and emails — but there is something special about receiving a hand-written letter. This is especially true during lockdown when we are seeing fewer people. Your task this afternoon is to hand write a letter and / or draw a picture and (with your adult's help) post it to someone you know who you think would appreciate it. You could send it to a friend from school or a grandparent or aunt or uncle — anyone who would be pleased to hear from you.

You letter and/or picture could:

- Tell them about you and what you have been doing;
- Ask about them or be a picture of them;
- Tell them you are thinking of them and can't wait to see them soon;
- Anything else you want to include.







Thursday 11th work- Spelling

Look at these animals and write them as a singular noun (1 animal) and then write them as a plural (more than 1 animal) If the nouns end in a y then change it to an i and add es.

Singular	Plural
\sim	
🄊 Monkey	S S
R	KK

Thursday 11th work- English <u>t</u>emplate for writing own pirate poem.

<u>A pirate life</u>	
Pirates are,	
Pirates are,	
Pirates are,	
,,,,,,	
The sea is,	
The sea is,	
The sea is,	
The parrot is	,
The parrot is	_,
The parrot is	_,
· ,	
The treasure is	1
The treasure	_,
The treasure	_,
,	

Thursday 11th work- Reading

Paul the Lucky Octopus

10 Over the past few weeks, Paul the Octopus has been19 predicting the result of the World Cup football games.23 He's an amazing animal!

32 Before each match, the sea creature's owners have been
41 putting some clear, plastic boxes into Paul's tank. Each
51 box is decorated with the flag of a football team.

61 Paul has been choosing one of the boxes by crawling71 towards it and he has correctly guessed the winner of81 six football games so far in the World Cup competition.

92 Is Paul a football expert or just a very lucky octopus?96 What do you think?



Quick Questions



1. What does Paul predict the results of?



2. Which adjectives has the author used to describe the boxes in Paul's tank?

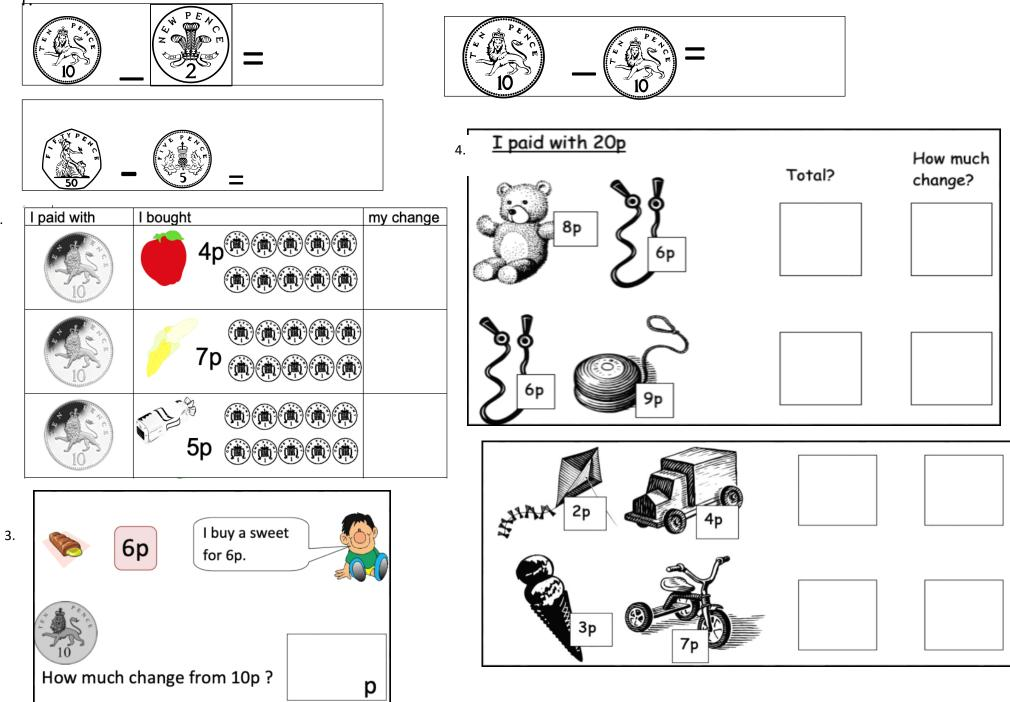


3. Why do some people think Paul is a football expert?



4. What do you think - is Paul just a lucky octopus?

Thursday 11th work- Maths



2.

Extra challenges

Tommy has this money.



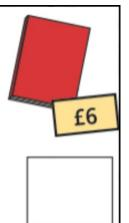
He spends 41p.

How much change does Tommy get?

Annie buys this book.

She pays with a £10 note.

How much change does Annie get?




I paid with	I bought	my change
	(1) (

Thursday 11th work- Science

Examples of some mixed up imaginary animals.

Think about an adaptation your animal might have to help them survive in the habitat they live in. What do they eat? Will they be camouflaged? Will they need to be big or small? Will they need to run fast or move slowly?



Friday 12th work- Spelling

<u>If I Were a Pirate</u>

If I <u>where</u> a pirate, I'd welcome you aboard, I'd show you <u>mi</u> pirate hat, And my shiny metal sword.

We'd <u>sayl</u> off in my ship, And <u>fighnd</u> a distant land, <u>Dat's</u> always very sunny, And covered in lots of sand.

We'd wander down the <u>beech</u>, To see <u>wot</u> we <u>culd</u> see, And I'd pull <u>owt</u> my pirate map, Under a coconut tree.

We'd find the buried treasure, And using a <u>rustee</u> spade, We'd quickly dig it up, And carry it to the shade.

We'd open up the box, To sea <u>wot</u> we had won, A million shiny <u>coyns</u>, As golden as the sun.

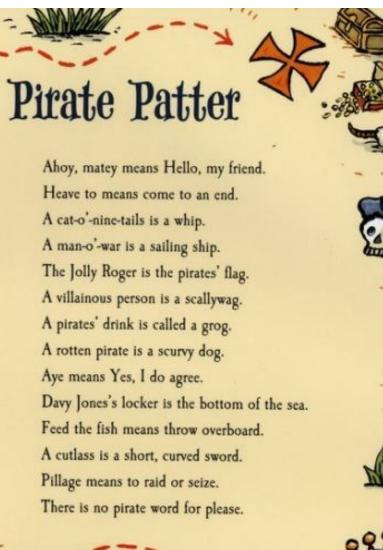
<u>Thn</u> we'd sit out on the beach, And look out at the see, <u>Becoz</u> if I <u>woz</u> a pirate, I'd be happy as can <u>bee.</u> Can you correct the spellings that are underlined in this poem?

Some of the spellings are Year 2 or Year 1 common exception words and some you can use your phonics to help you sound them out and choose the correct grapheme.

Write the correct spellings into your yellow books.

Friday 12th work- English

Example of a published poem with illustrations.



How to Look After a Dinosaur Egg

If you have found a dinosaur egg, you need to act
quickly and carefully. If you don't, you might
end up with an angry baby dinosaur on your
hands.

First, you need to find out which kind of dinosaur
you will be raising. Different dinosaurs eat
different things so make sure that you buy the
correct kind of food for your new friend.

72 Next, put the egg somewhere warm. Wrap it in81 blankets and keep it under a warm lightbulb at

91 all times so that the baby does not get cold.

101 Keep your eyes open... your new friend is on its102 way.



Quick Questions



 Number these commands from 1 to 3 to show the order they appear in the text.
 Keep your eyes open.

Find out which type of dinosaur it is.Put the egg somewhere warm.



1)

2)

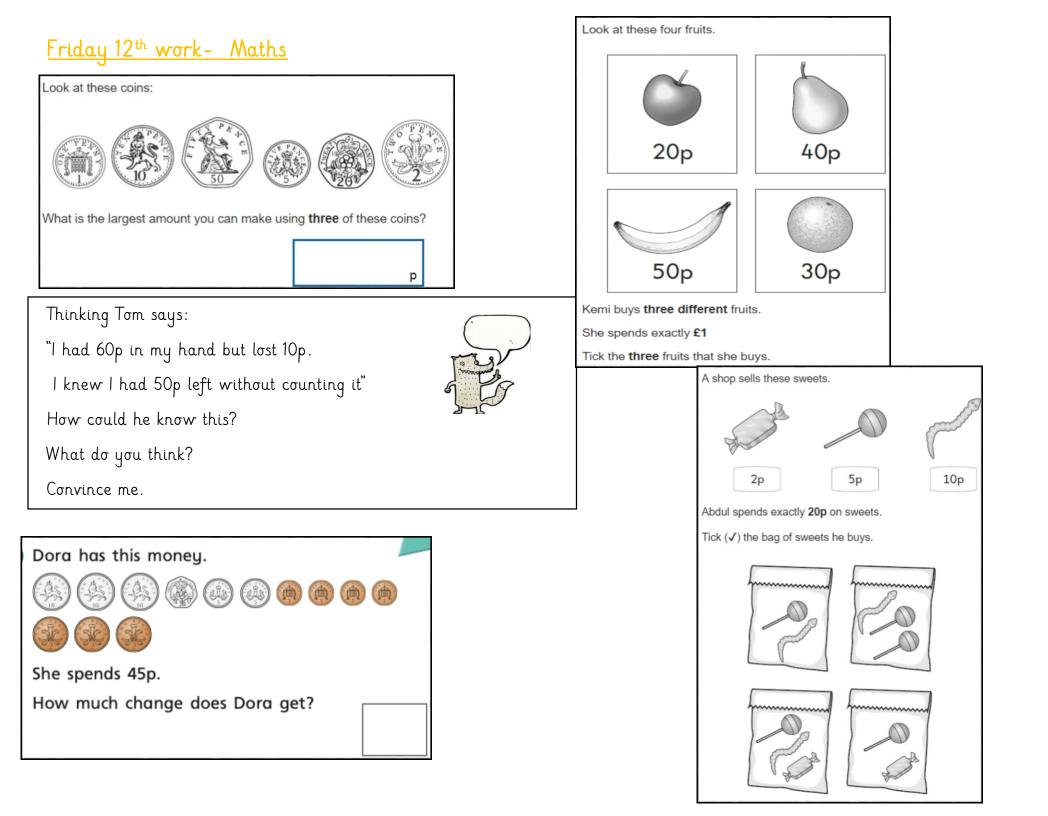
2. Find and copy two ways that you can keep the egg warm.

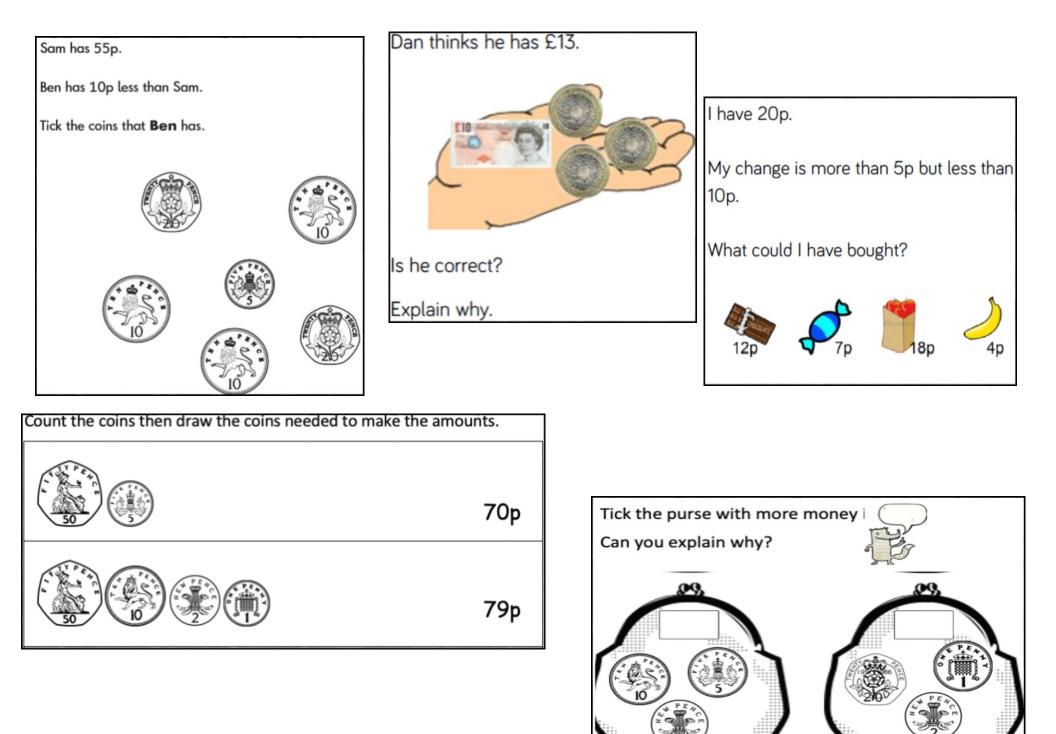


3. Why might the baby dinosaur be angry if you are not careful?



4. Find and copy two adverbs used in the text to describe how you must act when you have found a dinosaur egg.





Ghost Train: 90p

Emily finds a 20p coin.

She puts it with her other three 20p coins.

Does Emily have enough to ride the ghost train?

Explain why.

Aisha has a £20 note.

a) Aisha spends £7 on a cinema ticket.

How much change does she get?

b) Aisha's mum gives her another £3

How much money does Aisha have now?



Friday 12 th work- Jigsaw		
	\mathbb{N}/\mathbb{I}	
	X	
	\mathcal{M}	