



# Key Stage 1 National Curriculum Assessments

# A School Presentation to Parents

# Talbot Primary School

Information and Guidance on the Expectations for 2021-22

### Assessment and Reporting

- Children are now described as working towards, working at and working at greater depth according to the Year 2 expectations of the curriculum.
- Your child will be taught with the highest expectations and cover all required elements of the curriculum, similar to previous years.
- In Year 6, they will also sit KS2 SATS to assess at the end of their primary school experience.



next page

click to see



What is meant by 'ARE'?

- ARE stands for Age Related Expectation.
- Children are assessed as Below ARE, Working at ARE and Working at Greater Depth across the school.
- At the end of Year 2, they will be assessed as WTS: Working Towards the Standard, EXS: Working at the Expected Standard and GDS: Greater Depth Standard.
- There is also PKF: Pre Key Stage 1 Framework, for those children who are not working securely on the curriculum and P-Levels for children below this.
- By the end of Year 2, children should be Working at the Expected Standard.
- They are expected to make 3 terms progress across the year e.g. If they ended Year 1 as Year 1 ARE they should end Year 2 as EXS. We give every support to allow all children to achieve their full potential through quality first eaching and extra interventions. This continues throughout the school.

next page

click to see

### The Tests

At the end of Year 2, children will take assessments in:

- Reading;
- Maths.

The tests are due to **take place in May**. Teachers can decide which date in May, and how the children will do them. It will be possible for them to take them in small groups rather than in "test" conditions.

Children will not be allowed to use resources to help them.





click to see

#### Assessment

• SATs are used to inform teacher judgement, but they are just part of the evidence.

• The test scores should reflect where we have assessed your child to already be working.

click to see

all text

next page

• To make these judgements we use class work, discussions with the children, exercise books and previous tests.

• Assessment in Year 2 is about building a picture of the child and everything they can do - we want them to do the best they can!



# Reading

The Reading Test consists of two separate papers:

- Paper 1 Contains a selection of texts totalling between 400 and 700 words with questions about the text. The test should take approximately 30 minutes to complete but is not strictly timed.
- Paper 2 Contains a reading booklet of a selection of passages totalling 800 to 1100 words. Children will write their answers to questions about the passage in a separate booklet. The test should take approximately 30 minutes to complete but is not strictly timed.
- Each paper is worth 50% of the marks and should take approximately 30
  minutes to complete, although the children are not being assessed at working at
  speed so will not be strictly timed.
- The texts will cover a range of poetry, fiction and non-fiction.
- Questions are designed to assess the comprehension and understanding of a child's reading.




#### Fiction

So Monster was not very happy when a little boat came drifting towards them. But it cheered Frog up.

"This must be our lucky day," he said. "Come on, Monster."

"I've never been in a boat," said Monster,

The two friends climbed in and Frog pulled hard on the oars.



#### Non-Fiction



Ants are insects that you can often see in a garden, in a park or just on the pavement. They usually live underground.

#### **Practice questions**



What kind of animal is an ant?

Find and copy two places you might see ants.

1

2.





#### Fiction

Once upon a time there lived a blackbird and his wife. They sang so sweetly that everyone passing beneath the tree would stop and listen. It was the most beautiful music; it was as though gold and silver rain were falling into your ears.

One day the king was passing and he heard the two birds singing. He said to his servants, "Catch those birds! I will keep them in a silver cage and they will sing to me." So the servants set a trap, but they only caught one of the birds: the blackbird's wife. They put her into a silver cage and

hung her over the king' wouldn't sing at all.

As for the blackbird, wh trapped, he was angry. and took half a walnut s the other half, he made marching towards the po

silver cage	e and	they will sing to me." So the		-		Contract of the local division of the local			
rap, but th	ney on	ly caught one of the birds:							
wife. They	put h	er into a silver cage and			Plastics can be useful for people but bad	for the p	lanet. Here are some of the rea	sons.	
he king's				1	Good points		Bod points		
rt all.	Questions 1 – 8 are about The Blackbird and his Wife (pages 4 – 7)			Plastics can be shaped into almost					
		The blackbing and his whe (bages 4 - 1)			anything.	(		9 – 18 are about nvironment (pages 8 – 9)	
cbird, wh			(page 4)		Plastics are light and cheap to make		ridonoo and the L	nin on interne (pageo o o o)	
is angry.	1	Why did the king want to have the blackbirds?			Plastics can be produced in different colours.				
walnut s	_			$\bigcirc$	Plastics do not rot.	_			(page 8)
he made				$\cup$		9	When were plastics first	made?	
rds the pr					he problem with plastics ome plastics can last for a long time				
	2	Why was the blackbird's wife sad?	(page 4)		is very difficult to get rid of them w				
					n rubbish dumps for hundreds of year melly, ugly and harmful to our plane				
				$\bigcirc$	merry, ugry and normality to our prane				(page 8)
						10	Tick <b>two</b> good points a	bout plastics.	
			(page 4)				Plastics can be		
	_	What instrument did the blackbird play on the way to the palace?		0					
							Tick two.		
							nice to smell.		
			(page 5)				and the second		
	4	The king treated the animals badly.	(heiße p)				any shape.		
	•	ne king dedied die dininde badag.					grown.		
		a) What had the king done to the fox?		$\frown$			grown.		
				$\bigcirc$			eaten.		
		b) What had the king done to the ants?		$\bigcirc$					
		-,			many colours.				
				$\sim$					

#### Non-Fiction

#### What is a plastic?

Plastic is a material we all use every day. The first plastics were made more than 100 years ago from parts of plants.



Questions are designed to assess the comprehension and understanding of a child's reading.

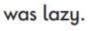
There are a variety of question types:

#### Multiple Choice



When Bella was learning to fly, she...

Tick one.



did not try hard.



did not give up.

found it easy.

(	
1	
1	mark



#### Ranking/Ordering

- 7
- Number the sentences below from 1 to 4 to show the order they happened in the story.

The first one has been done for you.

William sent Bella to get help.

Fishermen came to rescue William.

The boat hit some rocks.

William went to sea on his boat.





1

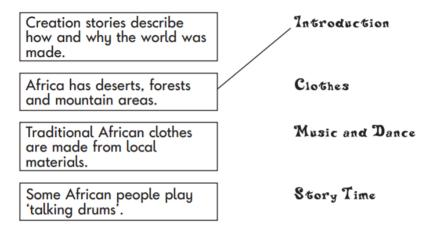


1 mark



#### Matching/Labelling

Here is some more information about Africa. Match each sentence to the correct heading in the booklet. The first one has been done for you.



#### Short-Answer Questions

4

What job did Tony Ross want to do before he became a writer and illustrator?



Find and Copy Questions

16 Look at the paragraph beginning The greedy man began to climb the vine...

Find and copy one word that means the same as sparkle.

**Open-Ended Questions** 



At the end of the story, Bella was happy. Why?



1 mar



### Mathematics

Children will sit two tests: Paper 1 and Paper 2:

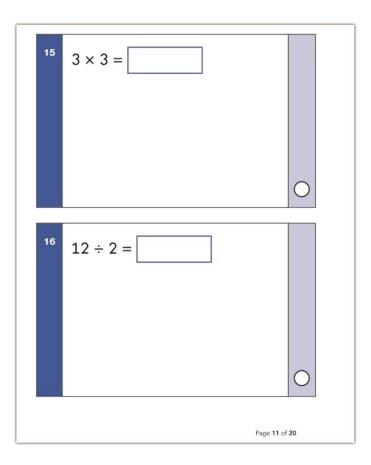
- Paper 1 is for arithmetic, lasting approximately 25 minutes and worth 25 marks. It covers calculation methods for all operations.
- Paper 2 covers problem solving, reasoning and mathematical fluency. It begins with 5 aural questions and lasts for approximately 35 minutes and is worth 35 marks.
- Pupils will still require calculation skills and questions will be varied including multiple choice, matching, true/false, completing a chart or table or drawing a shape. Some questions will also require children to show or explain their working out.





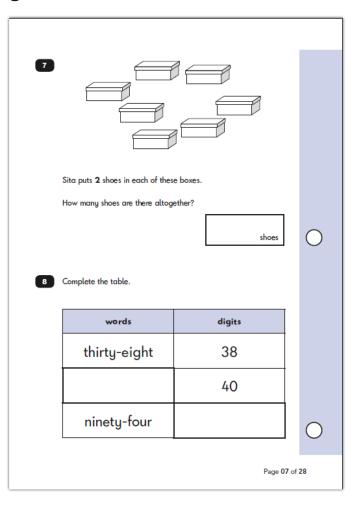
click to see

Maths Paper 1: Arithmetic



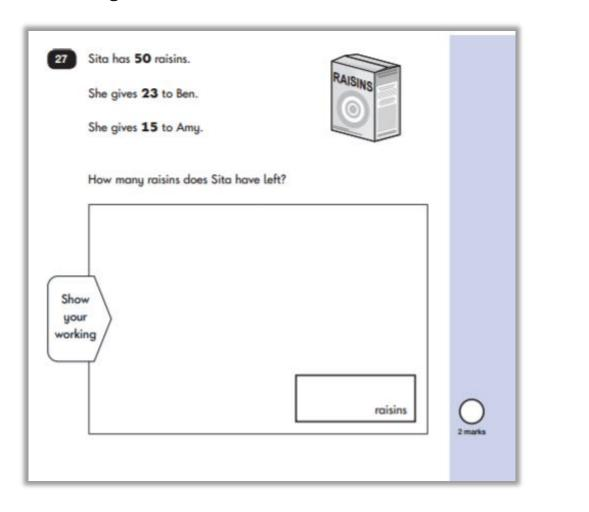
chapter menu next page

#### Maths Paper 2: Reasoning



chapter menu

#### Maths Paper 2: Reasoning





chapter menu

#### How to Help Your Child

• First and foremost, support and reassure your child that there is nothing to worry about and that they should always just try their best. Praise and encourage!

click to see

all text

- We would recommend that you don't put pressure on your child or draw attention to the SATs. We will not be telling the children that they are doing their SATs and do not use the terminology SATs with them.
- Ensure your child has the **best possible attendance at school and that they are punctual**.
- Support your child with any homework tasks. As a year group, we do not give much home work but reading (including questions), common exception word spellings or Spelling Shed and TT Rockstars or Numbots should be completed at home each week.
- Extra reading, spelling and arithmetic (e.g. times tables) are always good to practise.
- Talk to your child about what they have learnt at school and what book(s) they are reading (the character, the plot, their opinion).
- Make sure your child has a good sleep and healthy breakfast every morning!



### How to Help Your Child with Reading

Listening to your child read can take many forms: School policy is to <u>read at least 3 times a week at home</u>

- Focus on developing an enjoyment and love of reading.
- Enjoy stories together reading stories to your child is equally as important as listening to your child read.
- Read a little at a time but often, rather than rarely but for long periods of time!
- Talk about the story before, during and afterwards discuss the plot, the characters, their feelings and actions, how it makes you feel, predict what will happen and encourage your child to have their own opinions.
- Look up definitions of words together you could use a dictionary, the Internet or an app on a phone or tablet.
- All reading is valuable it doesn't have to be just stories. Reading can involve anything from fiction and non-fiction, poetry, newspapers, magazines, football programmes, TV guides. Make links between books.



### How to Help Your Child with Writing

- Practise and learn spellings make it fun! We will be sending a list of common spelling mistakes for these children, please practise these at home.
- Encourage opportunities for writing, such as letters to family or friends, shopping lists, notes or reminders, stories or poems.
- Write together be a good role model for writing.
- Encourage use of a dictionary to check spelling.
- Allow your child to use a computer for word processing, which will allow for editing and correcting of errors without lots of crossing out.
- Remember that good readers become good writers! Identify good writing features when reading (e.g. vocabulary, sentence structure, punctuation).
- Show your appreciation: praise and encourage, even for small successes!



.

### How to Help Your Child with Maths

- Play times tables games particularly TT Rockstars.
- Play mental maths games including counting in different amounts, forwards and backwards.

click to see

all text

- Encourage opportunities for telling the time.
- Encourage opportunities for counting coins and money e.g. finding amounts or calculating change when shopping.
- Look for numbers on street signs, car registrations and anywhere else.
- Look for examples of 2D and 3D shapes around the home.
- Identify, weigh or measure quantities and amounts in the kitchen or in recipes.
- Play games involving numbers or logic, such as dominoes, card games, draughts or chess.



There is a HUGE amount to be covered in the Year 2 curriculum. We cannot emphasise enough what a difference supporting your child at home will make.



# Thank you very much for attending this very important meeting for your child.

# Any questions?

